





EFFECTIVENESS OF LOCAL EXHAUST VENTILATION IN REMOVING NANOPARTICLES IN WORKPLACES





Evelien Frijns¹, Maida Domat², Carlos Fito², Lieve Geerts¹, Patrick Berghmans¹

¹<u>VITO NV</u>, Mol, Belgium

²ITENE, Paterna (Valencia), Spain

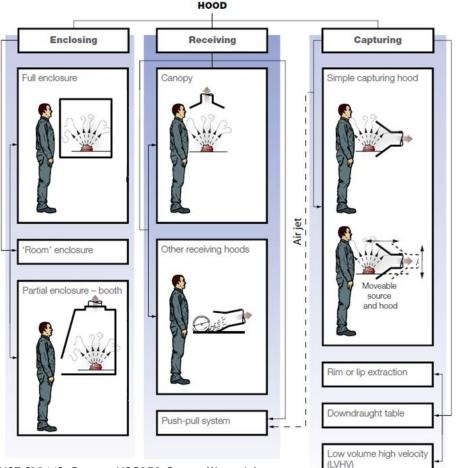
BACKGROUND

Priority of control measures

- 1. Eliminate product and use safer one
- 2. Use a safer form
- 3. Change the process
- 4. Enclose the process
- 5. Extract emissions
- 6. Expose as few workers as possible
- 7. Provide PPE

Local Exhaust Ventilation (LEV)

- » Engineering Control (EC)
- » Reduce worker exposure to airborne contaminants (dust, mist, fume, vapour, or ENMs)
- » Emission is captured and carried away to a safe emission point or to a filter/scrubber.



HSE [2011]. Report HSG258 Controlling airborne contaminants at work - A guide to local exhaust ventilation (LEV)



AIM

Increased use of nanomaterials in the industry.

LEV efficiency against particles below 100 nm must be validated.

- NPs move faster than larger particles;
- NP movement is not only due to external factors (flow rate), but also due to e.g. Brownian motion or electrostatic forces.

Efficiency testing of LEVs was performed:

- 1. In the laboratory using specifically developed **SOPs**.
- 2. In the laboratory **simulating industrial activities** handling ENMs with and without the use of LEV.
- 3. At two industrial facilities **after the implementation of LEV** (LEV switched on/off).






1A EFFICIENCY TESTING CAPTURE HOOD

Capture Hood

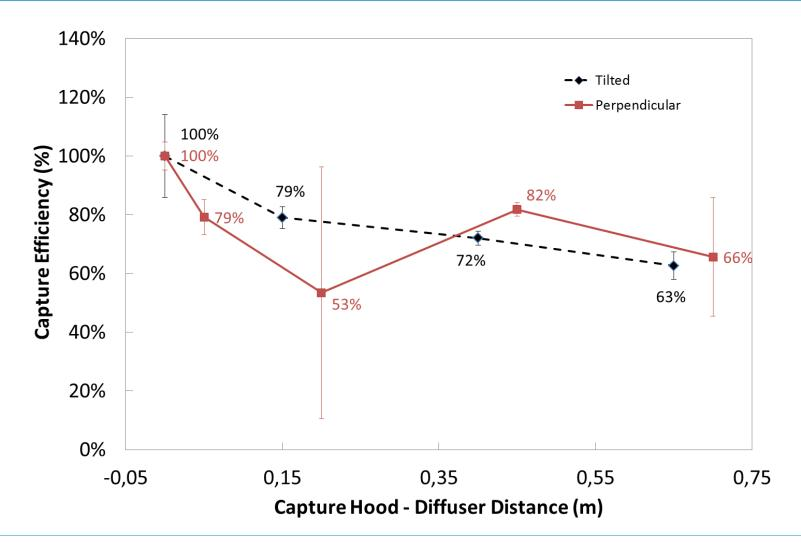
- SOP development based on Ellenbecker et al (1983) *Capture efficiency of LEV*
- Mobile capture hood (HEPA >99,97%) extended with straight duct (Ø30cm) to obtain homogeneous flow conditions in measurement plane
- Inside particle free test chamber (36 m³)
- Diffuser pipes
- 6-jet atomizer / 50 nm NaCl
- Measurements inside duct and surrounding area with CPC
- Total PNC at 100% aerosol capture (capture hood covering diffuser pipes) compared with total PNC at different capture hood-diffuser distances
- Tilted/perpendicular



Diffuser pipes with tilted capture hood inside particle free test chamber

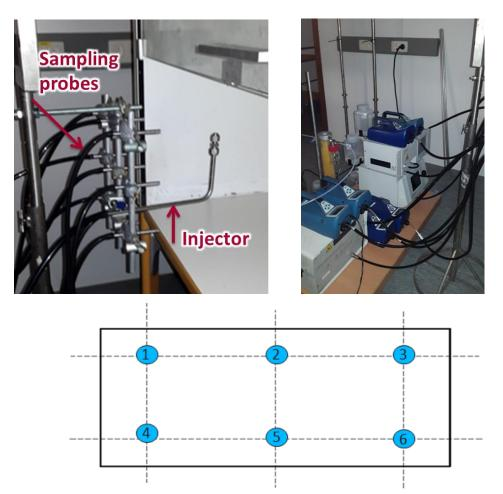


1A EFFICIENCY TESTING CAPTURE HOOD





1B EFFICIENCY TESTING PARTIAL ENCLOSURE



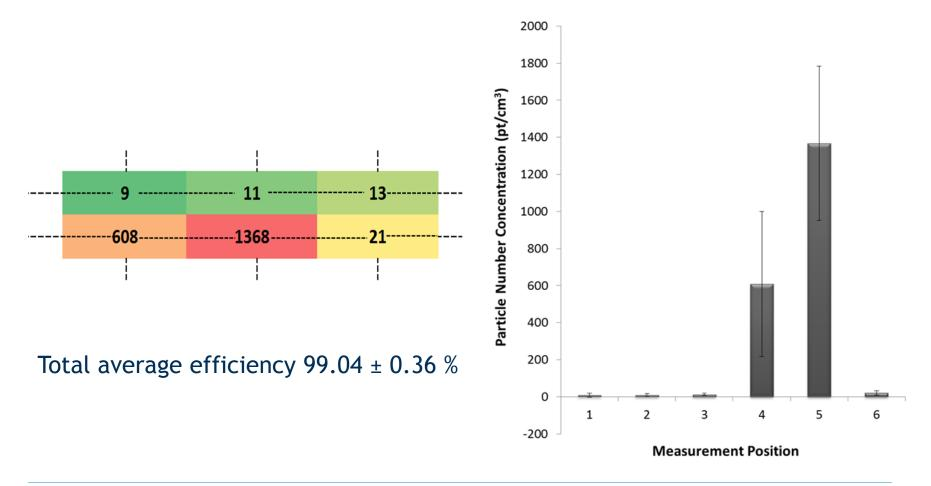
Partial enclosure

- SOP development based on EN 14175-3 Fume cupboards - Part 3: Type test methods (with SF6).
- Fume cupboard inside particle free test chamber (36 m³)
- Sash 45 cm
- Test gas injector (punctured hollow stainless steel cylinder)
- 6-jet atomizer / 50 nm NaCl
- SS sampling grid connected to 9 individual CPCs
- Six measurement positions inside the fume cupboard at intersections of two horizontal and two vertical lines



1B EFFICIENCY TESTING PARTIAL ENCLOSURE

Average PNC in pt/cm^3 (N=3) at six positions inside fume cupboard





2 EFFICIENCY TESTING SIMULATING INDUSTRIAL ACTIVITY



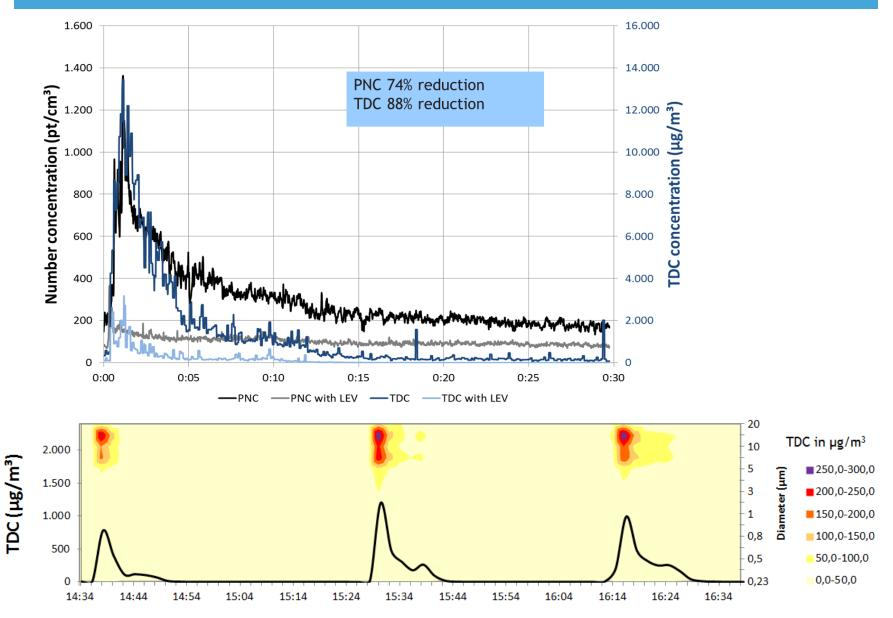
Sieving

- Vibrating sieve inside particle free test chamber
- White buckets filled with nano SiO₂ (20 nm)
- Emptied on vibrating sieve from outside with glove box gloves
- Repetition 3 times with / 3 times without LEV
- Measurement of nano (PNC) and micro sized (TDC) particles at three positions (upstream, above, downstream)

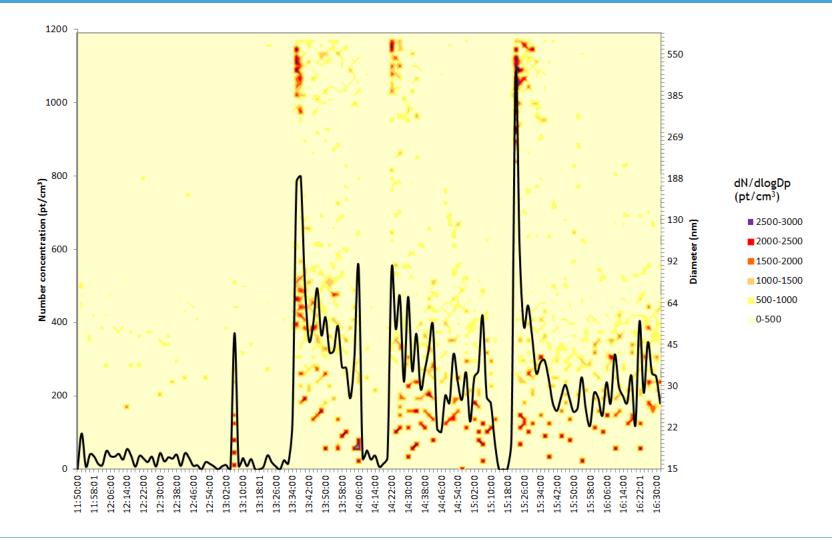




2 EFFICIENCY TESTING SIMULATING INDUSTRIAL ACTIVITY



2 EFFICIENCY TESTING SIMULATING INDUSTRIAL ACTIVITY







3A IMPLEMENTATION OF LEVS IN REAL CASE SCENARIO 1

Extrusion with Thermo-Plastic Elastomer (TPE) and nanoGraphene

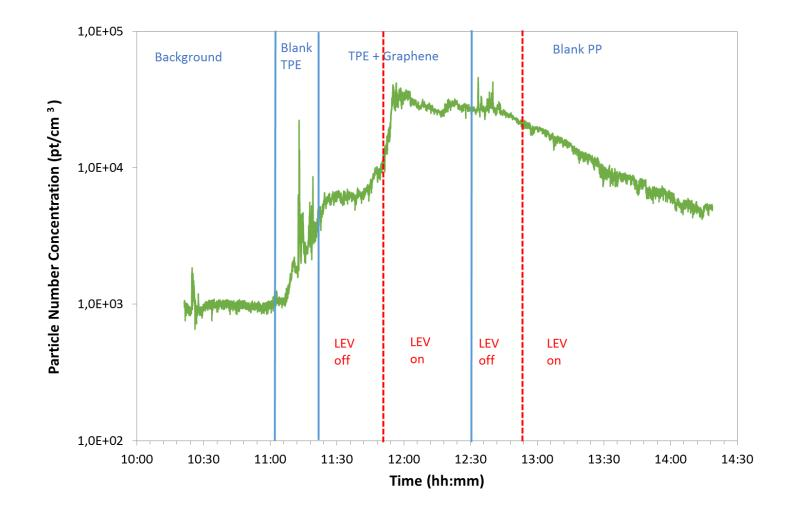
- Weigh + filling NP hopper inside fume cupboard
- Pellets fed and heated
- Stable
- Feed NanoGraphene (10 nm)
- Cleaning extruder with PP







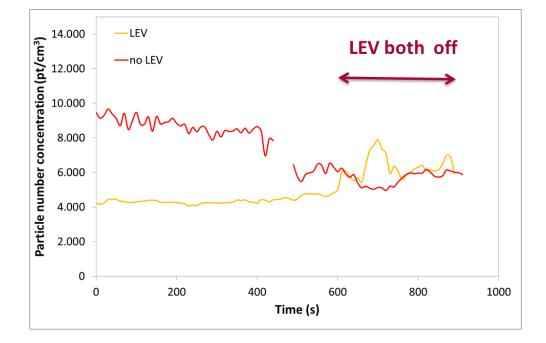
3A IMPLEMENTATION OF LEVS IN REAL CASE SCENARIO 1





3B IMPLEMENTATION OF LEVS IN REAL CASE SCENARIO 2

Weighing and bagging of nanoGraphene









SUMMARY/CONCLUSIONS/RECOMMENDATIONS

Efficiency testing partial enclosure and capture hood in lab

- Positioning capture hood perpendicular to work surface reduced efficiency
- Fume cupboard was not capable of containing 100% of the generated nanoparticles. To prevent any inhalation exposure (precautionary principle) a FP3 filter mask should be worn when working with nanoparticles inside the fume cupboard.

Simulation industrial activity

 Simulating sieving of nano SiO₂ showed a 74% reduction in particle number concentration and 88% reduction in mass concentration when using a mobile capture hood

Implementation of LEVs in real case scenarios

- LEV was not efficient in capturing NPs when TPE was extruded with nanoGraphene because hood turbulence caused dispersion of the nanoGraphene
- Release of nano Graphene was reduced up to 46% when using a LEV during bagging and weighing.
- Good ventilation design and proper positioning are crucial for their efficiency
- Further research is needed for different particles and other enclosures/hoods



ACKNOWLEDGEMENTS



Funded by DG Environment under the LIFE+ Programme Environmental Policy and Governance (LIFE12 ENV/ES/000178

NanoRisk partners



Posters S3.3 P4 Life NanoRisk: evaluation of the effectiveness of risk management measures against nanomaterials By Carlos Fito - ITENE



CONTACT

VITO NV www.vito.be

Launched soon: https://nano.vito.be

evelien.frijns@vito.be +32 14 33 53 67 nano@vito.be

